


LINEAR DOWNLIGHT ARRAY

Minimalist Design, Maximum Impact



MINIMALIST FORM

The miniature multiple-cell linear downlight offers 1.5-inch microfaceted shades in round or square shapes, with a choice of standard finishes and custom colors. Configure both mini light optic cells and opal lenses freely, designing the luminaire's length to fit any space. A discrete and versatile solution offering limitless possibilities for tailored lighting applications.

LINEAR DOWNLIGHT ARRAY



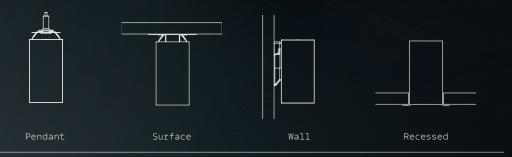
Uniquely LDA

Extraordinary efficacy of up to 150 lm/W

Premium visual comfort (as low as UGR < 5) via micro-optical system with regressed lenses

Simple alignment with external joining system, no lens or gear tray removal required

Flexible suspension points for effortless positioning



Mounting:

Direct, Indirect 250 lm/ft - 1000 lm/ft Custom

Lumen package:

Direct: Flood 29°, Wide Flood 50°, Very Wide Flood 75° Indirect: Batwing, Lambertian, Asymmetric

Mini optic distribution:

Round, Square

CCT:

3700 K 3000 K 3500 K 4000 K

Color rendering:

Mini optic shape:


CRI > 90, R9 > 50




COMBINATIONS

Extremely flexible designability, versatile configurations. Define the layout of light cells and opal lenses to suit your project. The luminaire's length adapts to your chosen cell quantity, ensuring a seamless, customized solution.

The narrow housing accepts the 1.5" mini optic, opal lens, and blank cover in any arrangement. The housing is available in 1.5" increments and can be pendant, surface, wall or recess mounted.










A contemporary lighting solution in classic colors with limitless configuration options. The LDA range can be tailored to any lighting task.

Configure your unique luminaire:

- 4 installation options
- 2 mini optic cell shapes
- 6 mini optic colors + custom
- 3 downlight beam spreads
- 3 uplight beam spreads
- 4 lumen options + custom
- 6 control options
- 3 housing colors + custom







Matte White



Satin Silver



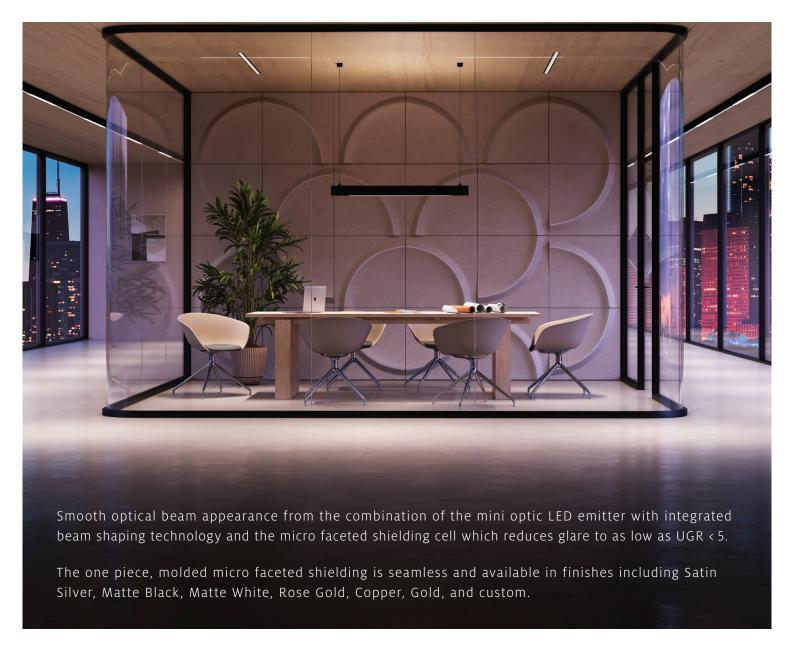
Rose Gold




Copper



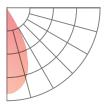
Gold



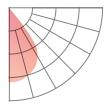
Direct Micro Optics



FLOOD
29° MINI OPTIC
90 CRI | 3000 K

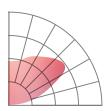


WIDE FLOOD
50° MINI OPTIC
90 CRI | 3000 K

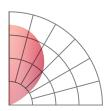


VERY WIDE FLOOD
75° MINI OPTIC
90 CRI | 3000 K

Indirect Optics



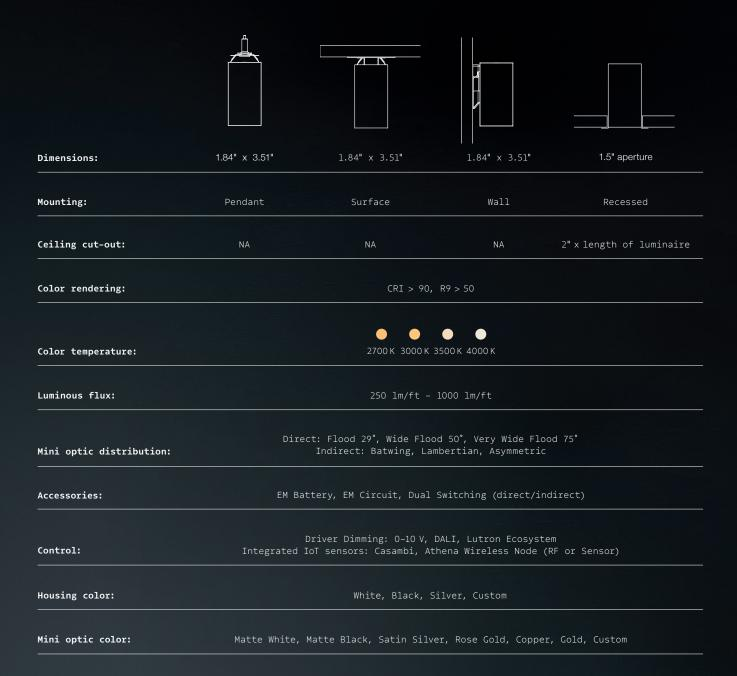
BATWING OPTIC 90 CRI | 3000 K



LAMBERTIAN OPTIC 90 CRI 3000 K



ASYMMETRIC OPTIC 90 CRI 3000 K







T H E L I G H T

zumtobel.us/contacts